PRESSURES UP TO 3000 PSI



CYLINDER VALVE OUTLET
LEFT HAND
MALE

CONNECTION NO. 350

All dimensions are in inches - for reference only, subject to change.

CYLINDER VALVE OUTLET CAPS					
PART NUMBER	DESCRIPTION	L	1" HEX		
CAP-33BR-P	BRASS W/ POLY DISC LESS RING & CHAIN	0.54"	DUST CAPS		
CAP-33BR-PR	BRASS W/ POLY DISC	0.54"			
CAP-33BR-TCR	BRASS W/ TEFLON CALCIUM FILLED DISC	0.54"	((ø1.54"))		
CAP-33CH-PR	NICKEL PLATED BRASS W/ POLY DISC	0.54"			
CAP-33SS-PR	303 STAINLESS STEEL W/ POLY DISC	0.54"	3.75"		
CAP-33SS-TCR	303 STAINLESS STEEL W/TEFLON CALCIUM FILLED DISC	0.54"	 		
CAP-GT350BR	BRASS GAS TIGHT LESS RING & CHAIN	0.75"	GAS TIGHT CAPS 1 1/8" HEX		
CAP-GT350BR-R	BRASS GAS TIGHT	0.75"			
CAP-GT350BR-TVR	BRASS GAS TIGHT W/ TEFLON O-RING	0.52"			
CAP-GT350CH-R	NICKEL PLATED BRASS GAS TIGHT	0.75"	OPTIONAL ((Ø1.54"))		
CAP-GT350SS-R	303 STAINLESS STEEL GAS TIGHT	0.75"	0-RING		
CAP-GT350SS-TVR	303 STAINLESS STEEL GAS TIGHT W/ TEFLON O-RING	0.52"	3.75"		

INLETS X 1/4" MALE NATIONAL PIPE THREAD (INCLUDES NUT & NIPPLE)

PART NUMBER	DESCRIPTION	L	BRASS OR NICKEL PLATED BRASS	1 1/8" HEX		
INL-350BR-4M-48R	BRASS W/ FILTER	3.00"	NUT & NIPPLE			
INL-CV350BR-4M	BRASS W/ CHECK VALVE	3.00"	PLATED SINTERED — BRONZE FILTER	0.234"		
INL-350CH-4M-48R	NICKEL PLATED BRASS W/ FILTER	3.00"	STANDARD			
INL-CV350CH-4M	NICKEL PLATED BRASS W/ CHECK VALVE	3.00"				
				L ———		
INL-350SS-4M-36	STAINLESS STEEL	2.25"	STAINLESS STEEL 303 NUT & 316L NIPPLE			
INL-350SS-4M-48	STAINLESS STEEL	3.00"	303 NOT & STOL NIFFLE			
INL-350SS-4M-48V	STAINLESS STEEL W/ VITON O-RING	3.00"		0.170		
INL-350SS-4M-56	STAINLESS STEEL	3.50"		0.176"		
INL-350SS-4M-70R	STAINLESS STEEL W/ FILTER	4.375"				
INL-CV350SS-4M	STAINLESS STEEL W/ CHECK VALVE	2.625"		L —		

INLETS X 1/4 MALE FACE SEAL (INCLUDES 303 SS NUT & 316L SS NIPPLE)

PART NUMBER	DESCRIPTION	L
INL-350SS-4MFS-36	36 STAINLESS STEEL 12 Ra	2.25"
INL-350SS-4MFS-P	P STAINLESS STEEL 9 Ra EP	2.25"
Available with Check Valve	alve upon request	EP = Electropolished ID

INLETS X ORBITAL TUBE WELD STUB (INCLUDES SILVER PLATED 303 SS NUT & 316L SS NIPPLE)

PART NUMBER	DESCRIPTION	L	T		
INL-350SS-4TS-37F	STAINLESS STEEL 12 Ra *	2.31"	1/4"0D x .035" WALL	- 0.94 - 1 1/8" HEX	
INL-350SS-4TS-P	STAINLESS STEEL 9 Ra EP *	2.31"	1/4"0D x .035" WALL		
INL-CV350SS-4TS	STAINLESS STEEL W/ CHECK VALVE	2.34"	1/4"0D x .035" WALL	0.1	80"
INL-350SS-6TS	STAINLESS STEEL 12 Ra	2.31"	3/8"0D x .035" WALL	0.75"	
INL-350SS-6TS-P	STAINLESS STEEL 9 Ra EP	2.31"	3/8"0D x .035" WALL	0.75	
INL-350SS-8TS	STAINLESS STEEL 12 Ra	2.31"	1/2"0D x .049" WALL	L	
INL-350SS-8TS-P	STAINLESS STEEL 9 Ra EP	2.31"	1/2"0D x .049" WALL	*PTH-7 Pigtail Handle available EP = E	Electropolished ID



GasFlo Products Inc. CGA Compressed Gas Service Cylinder Connections are Manufactured to CGA V-1 Standards
Additional materials and configurations available on request. Minimum order quantities may be required.

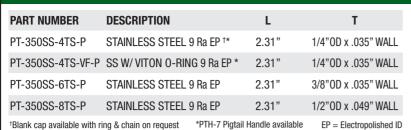


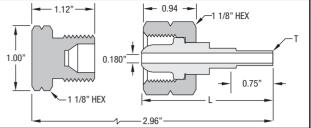
MADE IN USA 40 Green Pond Road, Rockaway, NJ 07866 Phone: 973-276-9011 Fax: 973-276-9014 www.gasflo.com GASFLOPRODUCTS



PRESSURES UP TO 3000 PSI

COMPLETE PIGTAIL CONNECTION X ORBITAL TUBE WELD STUB (INCLUDES SILVER PLATED 303 SS NUT, 316L SS NIPPLE & 303 SS BLANK PLUG)





COMPLETE PIGTAIL CONNECTION X 1/4 MALE FACE SEAL (INCLUDES 303 SS NUT, 316L SS NIPPLE & 303 SS BLANK PLUG)

PART NUMBER	DESCRIPTION	L	T
PT-350SS-4MFS-P	STAINLESS STEEL 9 Ra EP †	2.25"	1/4 MALE FACE SEAL

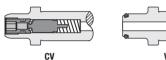
1.00" 0.180" T 1/8" HEX 2.90"

0.94

†Blank cap available with ring & chain on request

EP = Electropolished ID

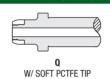
INLET OPTIONS & ACCESSORIES

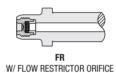


W/ INTEGRAL CHECK VALVE



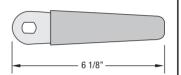
W/ VITON O-RING



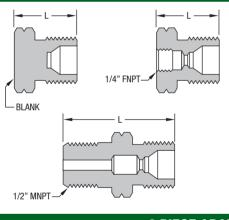


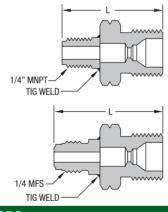
PTH-7
*PIGTAIL HANDLE
SIZE 7
FOR USE ON
1/4" TUBE STUB
INLETS ONLY

1.12



VALVE OUTLET ADAPTORS

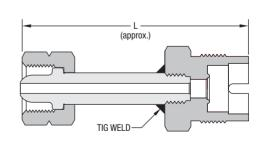




PART NUMBER	DESCRIPTION	L
AD-350MBR-4FNPT	BRASS 1/4" FNPT	1.31"
AD-350MBR-4MNPT	BRASS 1/4" MNPT	1.88"
AD-350MBR-8MNPT	BRASS 1/2" MNPT	2.00"
AD-350MSS-BL	303 SS BLANK CAP†	1.12"
AD-350MSS-4FNPT	316L SS 1/4" FNPT	1.31"
AD-350MSS-4MNPT	316L SS 1/4" MNPT	1.88"
AD-350MSS-8MNPT	316L SS 1/2" MNPT	2.00"
AD-350MSS-4MFS	316L SS 1/4 MALE FACE SEAL	2.13"
	†Blank cap available with ring & chain	on request

3 PIECE ADAPTORS (INCLUDES 303 SS NUT, 316L SS NIPPLE & SS OUTLET ADAPTOR)

PART NUMBER	DESCRIPTION	L
AD-350F632M-SS	STAINLESS STEEL CGA 350 FEMALE X CGA 632 MALE	4.50"
AD-350F724M-SS	STAINLESS STEEL CGA 350 FEMALE X CGA 724 MALE	4.50"
AD-350FBS4F-SS	STAINLESS STEEL CGA 350 FEMALE X BS 4 FEMALE	3.75"
AD-350FD1M-SS	STAINLESS STEEL CGA 350 FEMALE X DIN 1 MALE	3.75"
AD-350FD5M-SS	STAINLESS STEEL CGA 350 FEMALE X DIN 5 MALE	3.75"
AD-350FAFNOREM-SS	STAINLESS STEEL CGA 350 FEMALE X AFNOR E MALE	3.75"
AD-350FJ22LM-SS	STAINLESS STEEL CGA 350 FEMALE X JIS 22L MALE	3.75"



VALVE, FITTING OR OTHER COMPONENT FUNCTION, PROPER INSTALLATION, MATERIALS COMPATIBILITY, ADEQUATE RATINGS, OPERATION AND MAINTENANCE ARE THE RESPONSIBILITY OF THE SYSTEM DESIGNER AND USER.



PRODUCT FAILURE, IMPROPER SELECTION OR IMPROPER USE OF THE PRODUCTS AND/OR SYSTEMS DESCRIBED HEREIN OR RELATED ITEMS CAN CAUSE DEATH, PERSONAL INJURY AND PROPERTY DAMAGE.



GasFlo Products Inc. CGA Compressed Gas Service Cylinder Connections are Manufactured to CGA V-1 Standards

Additional materials and configurations available on request. Minimum order quantities may be required.



